

Beach Nourishment

Conditions, Beach Management Plan, & Bid Response

Beach Management Plan Thresholds for Action


7. Schedule: The CEPD will initiate beach nourishment projects when any of the following conditions are met:


- a. Planned Maintenance:
 - i. Volumetric Loss: renourishment will occur when there are 900,000 cubic yards left from the beach restoration, or about 57% of the original 1988-89 placement.
 - ii. Loss of beach: beach renourishment will occur when the advanced fill (of berm) has eroded away to the Federal design of 40 feet.
- b. Emergency Maintenance:
 - i. Threat to property: if a serious threat arises to stretches of properties on Captiva, the Board will initiate an appropriate maintenance project.
 - ii. Threat to the Hurricane Evacuation Route: if a serious threat arises to the hurricane evacuation route on Captiva, the Board will initiate an appropriate maintenance project.
 - iii. Erosion of more than 400,000 cubic yards of the total fill volume placed during the last periodic maintenance project has occurred.
 - iv. More than 20% of the total project length has eroded back to the 40 foot design berm.
 - v. Federal disaster is declared.


c. Property owners have requested assistance and have a CEPD approved plan for nourishment.


d. When anyone of the conditions described under planned or emergency maintenance above is met, the Board will resolve to undertake a Beach Maintenance Project. This resolution will be known as a Beach Maintenance Resolution.


Current Beach Conditions







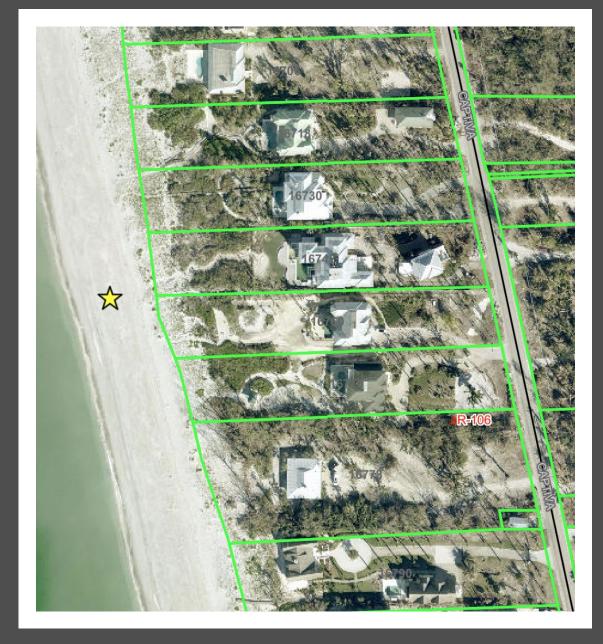


























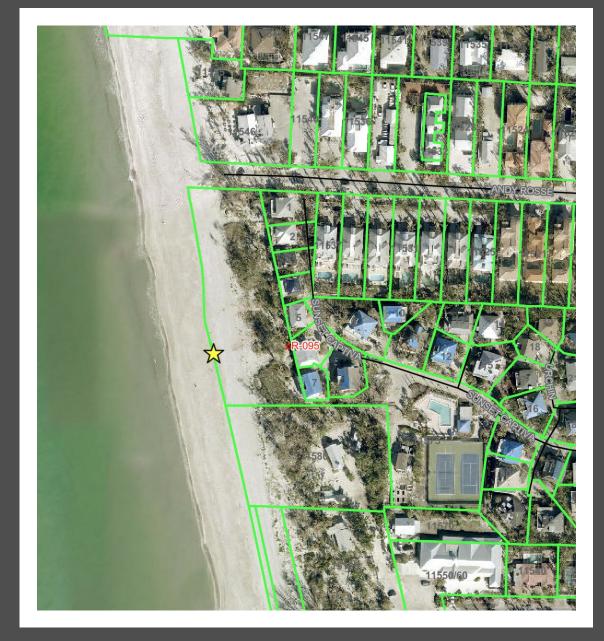





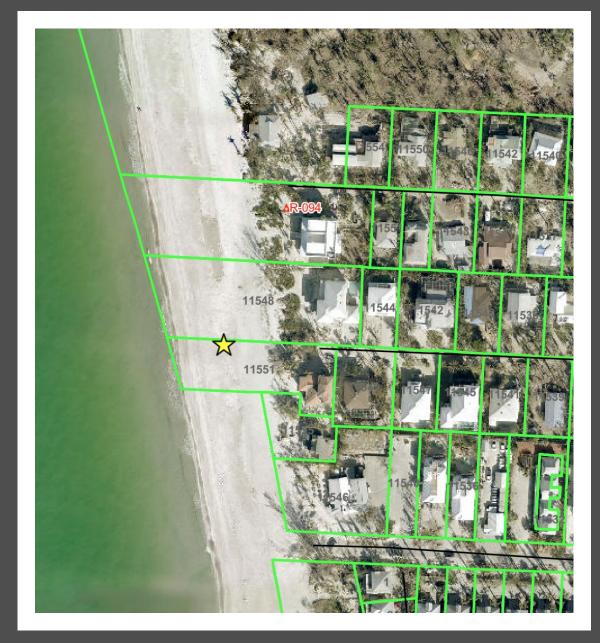




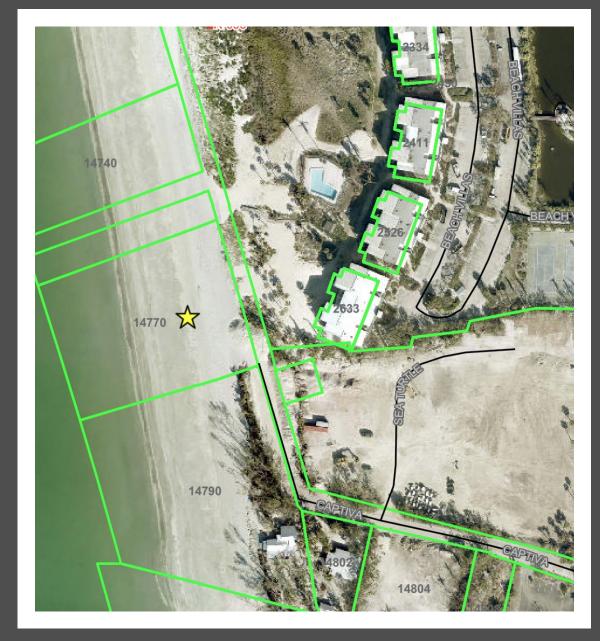




































Beach Nourishment Bids Received

Bid Alternative "A" (Oct1 – Dec 31, 2024)

				GLDI	GLDD Bid A			We	eeks A		
Item	No	Units	Ur	nit Price	Subtotal			it Price	Sub	ototal	
Mobilization/Demobilization	1	LS	\$	12,500,000.00	\$	12,500,000.00	\$	7,275,000.00	\$	7,275,000.00	
Beach Tilling and Scarp Leveling	25,700	LF	\$	1.50	\$	38,550.00	\$	5.00	\$	128,500.00	
Turbidity Monitoring	1	LS	\$	100,000.00	\$	100,000.00	\$	125,000.00	\$	125,000.00	
Dredging and Placement of Beach and Dune Fill	800,000	CY	\$	20.75	\$	16,600,000.00	\$	24.00	\$	19,200,000.00	
Relocation Trawling Mobilization	1	LS	\$	28,500.00	\$	28,500.00	\$	10,000.00	\$	10,000.00	
Sea Turtle Relocation Trawling	8	Days	\$	5,000.00	\$	40,000.00	\$	8,500.00	\$	68,000.00	
Project Site Layout and Data Collection	1	LS	\$	160,000.00	\$	160,000.00	\$	75,000.00	\$	75,000.00	
Sea Oat Planting	800,000	Ea	\$	1.00	\$	800,000.00	\$	1.25	\$	1,000,000.00	
Screening to Remove Unacceptable Material	6,000	CY	\$	20.00	\$	120,000.00	\$	20.00	\$	120,000.00	
Hauling and Removal of Unacceptable Material	600	CY	\$	100.00	\$	60,000.00	\$	50.00	\$	30,000.00	
Remediation of Non-Compliant Material	1	Ac	\$	25,000.00	\$	25,000.00	\$	25,000.00	\$	25,000.00	
Grand Total					\$	30,472,050.00			\$	28,056,500.00	

*Variable quantities may be adjusted +/- 25%

Bid Alternative "B" (Jan1 – Apr 30, 2025)

	Weeks B						
Item	No	Units	Unit Price Subto			ototal	
Mobilization/Demobilization	1	LS	\$	7,275,000.00	\$	7,275,000.00	
Beach Tilling and Scarp Leveling	25,700	LF	\$	5.00	\$	128,500.00	
Turbidity Monitoring	1	LS	\$	125,000.00	\$	125,000.00	
Dredging and Placement of Beach and Dune Fill	800,000	CY	\$	24.50	\$	19,600,000.00	
Relocation Trawling Mobilization	1	LS	\$	10,000.00	\$	10,000.00	
Sea Turtle Relocation Trawling	8	Days	\$	8,500.00	\$	68,000.00	
Project Site Layout and Data Collection	1	LS	\$	75,000.00	\$	75,000.00	
Sea Oat Planting	800,000	Ea	\$	1.25	\$	1,000,000.00	
Screening to Remove Unacceptable Material	6,000	CY	\$	20.00	\$	120,000.00	
Hauling and Removal of Unacceptable Material	600	CY	\$	50.00	\$	30,000.00	
Remediation of Non-Compliant Material	1	Ac	\$	25,000.00	\$	25,000.00	
Grand Total			\$	28,456,500.00			

*Variable quantities may be adjusted +/- 25%

Bid Alternative "C" (May 1 – Oct 28, 2025)

			GLDD C						Marinex Construction Inc C			ction Inc C	
Item	No	Units	Unit Price		Subtotal		it Price	Subtota	I	Un	nit Price	Subtotal	
Mobilization/Demobilization	1	LS	\$ 10,000,000.00	\$	10,000,000.00	\$	7,275,000.00	\$	7,275,000.00	\$	8,900,000.00	\$	8,900,000.00
Beach Tilling and Scarp Leveling	25,700	LF	\$ 1.50	\$	38,550.00	\$	5.00	\$	128,500.00	\$	6.00	\$	208,575.00
Turbidity Monitoring	1	LS	\$ 90,000.00	\$	90,000.00	\$	125,000.00	\$	125,000.00	\$	250,000.00	\$	250,000.00
Dredging and Placement of Beach and Dune Fill	800,000	CY	\$ 19.15	\$	15,320,000.00	\$	22.50	\$	18,000,000.00	\$	30.45	\$	24,360,000.00
Relocation Trawling Mobilization	1	LS	\$ 28,500.00	\$	28,500.00	\$	10,000.00	\$	10,000.00	\$	42,000.00	\$	42,000.00
Sea Turtle Relocation Trawling	8	Days	\$ 5,000.00	\$	40,000.00	\$	8,500.00	\$	68,000.00	\$	7,200.00	\$	57,600.00
Project Site Layout and Data Collection	1	LS	\$ 150,000.00	\$	150,000.00	\$	75,000.00	\$	75,000.00	\$	85,000.00	\$	85,000.00
Sea Oat Planting	800,000	Ea	\$ 1.00	\$	800,000.00	\$	1.25	\$	1,000,000.00	\$	1.25	\$	1,000,000.00
Screening to Remove Unacceptable Material	6,000	CY	\$ 20.00	\$	120,000.00	\$	20.00	\$	120,000.00	\$	25.00	\$	150,000.00
Hauling and Removal of Unacceptable Material	600	CY	\$ 100.00	\$	60,000.00	\$	50.00	\$	30,000.00	\$	265.00	\$	159,000.00
Remediation of Non-Compliant Material	1	Ac	\$ 25,000.00	\$	25,000.00	\$	25,000.00	\$	25,000.00	\$	66,000.00	\$	66,000.00
Grand Total				\$	26,672,050.00			\$	26,856,500.00			\$	35,278,175.00

*Variable quantities may be adjusted +/- 25% **This Bid Window Will Also Incur Costs Associated to Sea Turtle Relocation